IDEM STAINLESS STEEL IP69K GUARD LOCKING SWITCH KL3-SS-P2L

205021 KL3-SS-P2L- M20 24v

- Power to lock; spring to unlock mechanism
- · Slim stainless steel body
- Suitable for applications where immediate unlocking is required
- IP69K enclosure protection
- 8 actuator entry positions





Product description

The KL3-SS-P2L Series Guard Locking switches have a slim stainless steel 316 body design and have been developed with a holding force of 2000N to keep large guard doors closed until hazards have been removed.

They are Power to Lock - Spring to Unlock - suitable for applications where immediate unlocking is required at removal or loss of power. They are NOT suitable for machines with a running down time).

The Stainless Steel 316 housing provides a durable robust hold closed. Flexible actuators are available to aid where some alignment is a problem.

IP69K enclosure protection is maintained by a double seal lid gasket design and metal fixings.

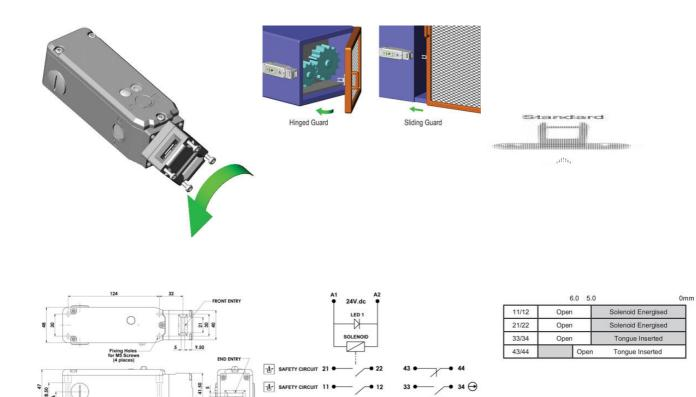
They have a slim profile and are designed to fit on 50mm (2") frame sections or to applications where space is restricted.

The head will rotate to provide up to 8 actuator entry positions.

Specifications

Actuator	Not included		
Annual usage	8 cycles per hour/24 hours per day/365 days		
Approvals	ISO 13849-1, ISO 14119, EN60204-1, EN62061, EN60947-5-1, UL 508		
Central Material	Stainless steel 316		
Conduit entry	M20		
Contact Type	2NC safety circuits, 1NC 1NO auxiliary circuits - actuator/door status		
Contacts	3NC 1NO		
Head material	Stainless steel 316		
Holding force (F1Max)	3000		

IP Class	IP69K	
Manual Operation	Manual release lid only	
Maximum approach / withdrawal speed	600	
Mechanical reliability B10d	2.5 x 10 ⁶ operations at 100mA load	
Mounting	4 x M5	
MTTFd	356 years	
Operating temperature	-2540°C	
PFHd	3.44 x 10 ⁻⁸	
PL	e acc. ISO13849-1	
Rated insulation voltage	600V ac	
SIL	3 acc. EN62061	
Solenoid Voltage	24V dc	
Thermal current (Ith)	5	
Travel for positive opening	10	
Utilisation category	AC15, A300, 3 A	
Withstand voltage	2500V ac	



• 12

SOLENOID DE-ENERGISED GUARD OPEN

33

J- SAFETY CIRCUIT 11

41.50

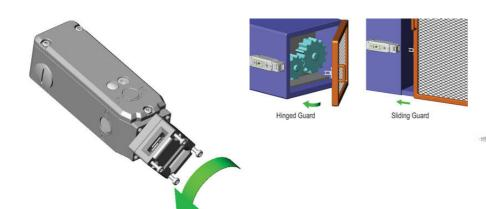
9.50


_ 21 _

47 28.50 16

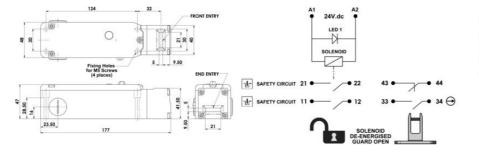
23.50

177









	6	.0 5.0	01
1/12	Open		Solenoid Energised
21/22	Open		Solenoid Energised
3/34	Open		Tongue Inserted
3/44		Open	Tongue Inserted